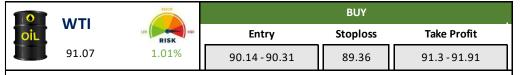
PMEX UPDATE





The scrip is trading above its 200DMA. The RSI resides at 77.

養強。	GOLD		BUY					
1US 9033 50550	GOLD	RISK	Entry	Stoploss	Take Profit			
	1,936.85	0.21%	1945 - 1948	1,936.7	1960 - 1970			

The scrip is trading below its 50DMA. The RSI resides at 51.

DREDIT	PLATINUM 🦲		BUY			
PLATINUM	PLATING	RISK	Entry	Stoploss	Take Profit	
000000	919.0	0.91%	926.53 - 931.28	924.28	939-951.46	

The scrip is trading above its 200DMA. The RSI resides at 51.

	COPPER	0.72%	BUY				
臺灣	COPPER		Entry	Stoploss	Take Profit		
	3.85		3.7862 - 3.787	3.76	3.8331 - 3.852		

The scrip is trading below its 200DMA. The RSI resides at 50.

DO'	A/		SELL				
	RISK	Entry	Stoploss	Take Profit			
35,3	35 0.22%	35021 - 35003	35,168	34843 - 34706			

The scrip is trading above its 50DMA. The RSI resides at 51.8.



The scrip is trading above its 200DMA. The RSI resides at 78

	GAS	HIDOM	SELL				
		RISK	Entry	Stoploss	Take Profit		
	2.70	-0.11%	2.667 - 2.658	2.71	2.62 - 2.579		

The scrip is trading above its 50DMA. The RSI resides at 54.



The scrip is trading below its 50DMA. The RSI resides at 45.



The scrip is trading above its 200DMA. The RSI resides at 53.



The scrip is trading below its 50DMA. The RSI resides at 50.

Abbasi and Company (Private) Limited

 $^{^{\}star}$ The risk meter is the graphical representation of the probability of the success of the trading signal.

PMEX UPDATE



NASDAO	HEILER	SELL					
NASDAQ	RISK	Entry	Stoploss	Take Profit			
15,713	0.25%	15479 - 15431	15,581	15360 - 15298			
The scrip is trading above its 200DMA. The RSI resides at 59.							

	LICD IDV	artices .	SELL				
	ו אנ-עכט	RISK	Entry	Stoploss	Take Profit		
	147.43	-0.03%	147.97 - 147.84	148.45	147.35 - 146.68		
RISK							

FUR UCD	MINICA	SELL					
EUR-USD	RISK	Entry	Stoploss	Take Profit			
1.0649	0.08%	1.0698 - 1.06886	1.0726	1.0643 - 1.0619			
The scrip is trading below its 200DMA. The RSI resides at 36.							

	CDD LICD	SD WIN	SELL				
	GBP-USD	RISK	Entry	Stoploss	Take Profit		
	1.2424	0.12%	1.2421 - 1.2405	1.2458	1.237 - 1.23		
The scrip is trading below its 50DMA. The RSI resides at 31.							

Major Headlines

Oil rises on supply concerns, China demand recovery

Oil prices rose for a third straight session on Monday, buoyed by forecasts of a widening supply deficit in the fourth quarter after Saudi Arabia and Russia extended cuts and on optimism Brent crude futures rose 39 cents, or 0.4%, to \$94.32 a barrel by 0253 GMT while U.S. West Texas Intermediate crude futures were at \$91.30 a barrel, up 53 cents, or 0.6%.. see more...

Gold prices rise with Fed meet, government shutdown in focus

Gold prices rose on Monday as markets bet that the Federal Reserve will keep interest rates on hold this week, while The USD/JPY pair consolidates in a narrow range after The GBP/USD pair remains on the defensive below the 1.2400 growing fears of a U.S. government shutdown spurred some safe haven demand. The yellow metal saw some gains in recent sessions as strong inflation. see more...

Dow futures trade steady, Fed meeting in focus

U.S. stock futures were trading slightly higher during Sunday's evening deals, following a negative week for major benchmarks as investors brace for the Federal Reserve's of a demand recovery in China, the world's top crude importer. interest rate decision later in the week. By 6:30pm ET (10:30pm GMT) Dow Jones Futures, S&P 500 Futures and Nasdag 100 Futures were each up by 0.1%. Ahead in the week, market participants will be monitoring see more...

USD/JPY consolidates in a narrow range above 147.50, investors GBP/USD Price Analysis: Remains on the defensive below the await BoJ, Fed rate decision

event from both the Federal Reserve (Fed) and Bank of see more... Market players prefer to wait on the sidelines ahead see more...

EUR/USD: There is still room for further weakness - UOB

24-hour view: After EUR plummeted to a low of 1.0629 last Thursday, we highlighted on Friday that it could decline further. Our view turned out to be incorrect, as EUR rebounded to a high of 1.0687 before settling at 1.0655 (+0.13%). EUR has likely moved into a consolidation phase. Today, EUR is likely to trade in a range, probably between 1.0645 and 1.0695. see more...

1.2400 mark, UK inflation, Fed rate decision eyed

retracing from the 147.95 area during the early European mark during the early Asian trading hours on Monday. The session on Monday. Markets turn cautious ahead of the key major pair currently trades near 1.2390, up 0.06% on the day.

Abbasiand Company (Private) Limited

^{*} The risk meter is the graphical representation of the probability of the success of the trading signal

ECONOMIC CALENDAR



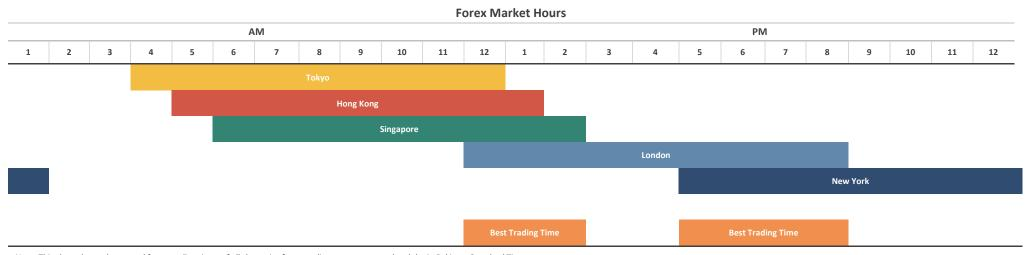
Event	Dates	Time	Currency	Importance	Actual	Forecast	Previous
CPI (YoY) (Aug)	18-Sep-23	2:00 PM	EUR	High Volatility		5.30%	5.30%
Building Permits (Aug)	18-Sep-23	5:30 PM	USD	High Volatility		1.440M	1.443M
CPI (YoY) (Aug)	20-Sep-23	11:00 AM	GBP	High Volatility		7.10%	6.80%
Crude Oil Inventories	20-Sep-23	7:30 PM	USD	High Volatility			3.954M
FOMC Economic Projections	20-Sep-23	11:00 PM	USD	High Volatility			
FOMC Statement	20-Sep-23	11:00 PM	USD	High Volatility			
Fed Interest Rate Decision	20-Sep-23	11:00 PM	USD	High Volatility		5.50%	5.50%
FOMC Press Conference	20-Sep-23	11:30 PM	USD	High Volatility			
BoE Interest Rate Decision (Sep)	21-Sep-23	4:00 PM	GBP	High Volatility		5.50%	5.25%
Initial Jobless Claims	21-Sep-23	5:30 PM	USD	High Volatility		225K	220K
Philadelphia Fed Manufacturing Index (Sep)	21-Sep-23	5:30 PM	USD	High Volatility		-1	12
Existing Home Sales (Aug)	21-Sep-23	7:00 PM	USD	High Volatility		4.10M	4.07M
S&P Global Services PMI (Sep)	22-Sep-23	6:45 PM	USD	High Volatility		50.3	50.5

Source: Investing.com

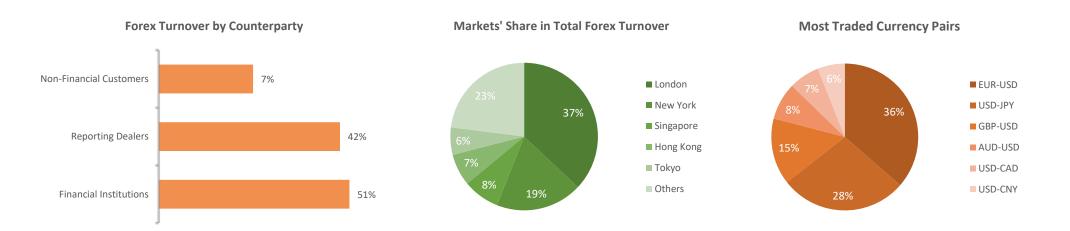
Abbasiand Company (Private) Limited

FOREX MARKETS' STATISTICS





Note: This chart shows the normal forex trading times of all the major forex trading centers across the globe in Pakistan Standard Time.



Sources: ACPL Research, Forexmarkethours, Dailyfx, Ig

Abbasiand Company (Private) Limited 4

DISCLAIMER

This report has been prepared by Abbasi and Company (Private) Limited and is provided for information purposes only. Abbasi and Company (Private) Limited (ACPL) is engaged in brokerage business of commodities futures in Pakistan and to provide the trading/execution facility on Pakistan Mercantile Exchange (PMEX). There is risk of loss in trading in derivatives (futures). The author, directors and other employees of Abbasi and Company (Private) Limited and its affiliates cannot be held responsible for any loss in trading. Futures; futures on margin carries a high level of risk and may not be suitable for all investors. The high degree of leverage can work against the investor/ traders. Before deciding to invest in Commodity derivatives, you should carefully consider your investment objectives, level of experience, and risk appetite. The possibility exists that you could sustain a loss of some or all of your initial investment and therefore you should not invest money that you cannot afford to lose. You should be aware of all the risks associated with futures trading in commodities and other financial products. We take no responsibility for any loss made in investment on any instruments through us. In any event Abbasi and Company (Private) Limited, its affiliates, agents will not be liable to anyone for any decision made or action taken for investment/ trading. Abbasi and Company (Private) Limited, its affiliates, directors and employees cannot be held responsible for any loss in trading due to any problem in connectivity; failure of system; technical problem in the software or any other reason whatever. All the reports/ recommendations/ trading calls/ opinions are advisory in nature and contains the opinions of the author, which are not to be construed as investment advices. The author, directors and other employees of Abbasi and Company (Private) Limited and its affiliates cannot be held responsible for the accuracy of the information presented herein or for the results of the positions taken based on the opinions expressed in the reports/ views from Abbasi and Company (Private) Limited. All the views/ recommendations/ trading calls and opinions are based on the information, which are believed to be accurate and no assurance can be given for the accuracy of these information.

Derivatives trading involve substantial risk. The valuation of the underlying may fluctuate, and as a result, clients may lose their entire original investment. In no event should the content of this research report be construed as an express or an implied promise, guarantee or implication by, or from, Abbasi and Company (Private) Limited that you will profit or that losses can, or will be, limited in any manner whatsoever. Past results are no indication of future performance. The information provided in this report is intended solely for informative purposes and is obtained from sources believed to be reliable. Information is in no way guaranteed. No guaranteed of any kind is implied or possible where projections of future conditions are attempted. Investments in securities market are subject to market risks, read all the related documents carefully before investing.

All rights reserved by Abbasi and Company (Private) Limited. This report or any portion hereof may not be reproduced, distributed, or published by any person for any purpose whatsoever. Nor can it be sent to a third party without prior consent of Abbasi and Company (Private) Limited. Action could be taken for unauthorized reproduction, distribution, or publication.

The research analyst, primarily involved in the preparation of this report, certifies that (1) the views expressed in this report accurately reflect his/her personal views about the subject commodity/index /currency pair and (2) no part of his/her compensation was, is or will be directly or indirectly related to the specific recommendations or views expressed in this report.

DISCLOSURE

Following exchange rates are used to convert investment and profit values:

- USD/PKR: 296.5
- JPY/PKR: 2.01

To arrive at our Target Price, Abbasi & Company (Private) Limited uses following methods:

- Technical Analysis
- Fundamental Analysis

Furthermore, profit and returns are inclusive of all expenses including PMEX Fee, ACPL Fee & Sales Tax

RESEARCH DISSEMINATION POLICY

Abbasi & Company (Private) Limited endeavors to make all reasonable efforts to disseminate research to all eligible clients in a timely manner through either physical or electronic distribution such as email, fax mail etc. Nevertheless, all clients may not receive the material at the same time.

PREPARED BY

Haroon Abdul Razzaq Phone: (+92) 42 38302028 Ext: 116

Email: haroon@abbasiandcompany.com

RESEARCH DEPARTMENT

6 - Shadman, Lahore Phone: (+92) 42 38302028; Ext: 116, 117 Email: research@abbasiandcompany.com web: www.abbasiandcompany.com

HEAD OFFICE

6 - Shadman, Lahore Phone: (+92) 42 38302028 Email: support@abbasiandcompany.com

web: www.abbasiandcompany.com